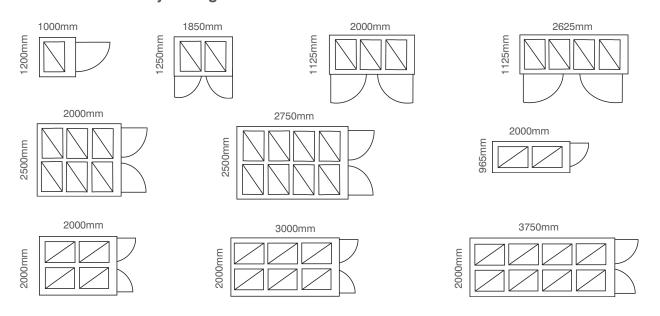
# **Modular Pass Through Configurations** 'S configuration' 'U' configuration Straight 'L' configuration

### www.williams-refrigeration.com

### **Modular Front Entry Configurations**



This is a selection of sizes. Others are available - ask for further information















T +44 (0) 1553 817000 F +44 (0) 1553 817111 E info@williams-refrigeration.co.uk

(williams 6

Design Excellence: Cool Technology

**Bakery** Range

**Crystal** Cabinets **Crystal** Counters Crystal Modular Chambers Modular Dough Retarder Provers



### **Crystal** Range

**Williams Refrigeration** is one of the world's leading manufacturers and suppliers of commercial refrigeration with a reputation for delivering global excellence.

Working with consultants, dealers and customers to create solutions to meet individual requirements, our success lies in a commitment to research, development and innovation.



Williams is the UK's market leader in dough conditioning and bakery refrigeration. Manufacturing an extensive range of cabinet, counter and modular storage, dough retarders, provers and retarder provers.

With the latest technology and over thirty years of industry experience Williams ensure excellent dough quality and provide the perfect baking environment.

## Save time

controlled dough conditioning cuts proving time in half



2 and 3 door

counter models available in varying temperatures and sizes



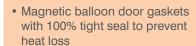
to accept British and European tray sizes





### Features / Benefits

- An extensive range including retarders, refrigerated storage, freezers, provers and retarder/provers
- 1 and 2 door cabinets, 2 and 3 door counters and modular models all available
- Easy to clean one piece stainless steel dished base with radiused corners for reduced potential dirt trans
- Accommodates 18"x30" trays on adjustable trayslides
- Precision injected, high density
  75mm polyurethane insulation.
  Provides excellent thermal efficiency with low GWP and zero ODP
- Removable racking system with nylon coated shelving for flexibility and ease of cleaning
- Anti-tilt trayslides stops shelves from tipping
- Barrel locked doors for added security and stock control



- CoolSmart controller is designed for easy operation and features clear digital display and audio / visual alarms for failsafe performance
- Self-closing doors avoid heat loss and reduce energy consumption
- Heavy duty, non-marking swivel castors with brakes – designed to fit through a standard door for ease of positioning





### Refrigeration

- Available in a choice of temperature ranges to suit specific requirements. +1°/+4°C: refrigerated storage
   -5°/+5°C: retarder mode
   -18°/-22°C: frozen storage
- +25°/+40°C: prover mode
- Designed and engineered to operate efficiently in a 43°C ambient, Climate Class 5 operation
- The refrigeration systems are removable for easy servicing and maintenance
- Automatic defrost off cycle 0°C and above, electric below 0°C
- Anti-condensation heaters on models operating below 0°C
- Waste heat recovery vapouriser
- High performance helium leak testing is carried out on the entire system to guarantee system efficiency
- Standard retarder: +3°C for overnight storage and -5°C retard for up to 72hrs

#### **Controls**

#### Refrigerator, Retarder & Prover

- Adjustable operating temperature for maximum effectiveness, even in the hottest environments
- Compressor running indicator
- Defrost indicator
- Hi-lo alarm and on/off switch

### **Retarder Prover (Combination Control)**

- Adjustable seven day controller automatically varies retard, recovery and prove cycles
- Adjustable humidity levels
- Variable prove temperature
- 'One-Shot' creates a single recovery cycle at the touch of a button
- Hi-lo alarm and on/off switch
- Hold button delays product at end of cycle if oven not ready
- Auto/manual selections

#### Prover

- Adjustable thermostat
- Temperature display
- Heat and humidity indicator

### **Cabinet Options**

- Additional shelving / trayslides (18" x 30")
- Left-hand door hang
- Adjustable legs in lieu of castors – add 10mm
- Glass door (high temp only)
- Stainless steel back
- Viewing panel with light (high temp cabinets only)
- Metric tray kit (600 x 400)

### **Counter Options**

- Additional shelving / trayslides (18" x 30")
- Left-hand door hang
- Adjustable legs in lieu of castors add 10mm
- Stainless steel back



# **One Piece**

easy to clean stainless steel dished base

### **DRP** Range

Reduce the number of unsocial hours you work with an easy to programme Modular Retarder Prover. Fermented goods can be retarded and stored overnight or through the weekend, automatically proving, ready for baking at a pre-set time. Flexible configurations and a choice of trolley sizes make Williams Modular Provers the popular choice

Williams new intelligent controller offers an improved user experience with easy to follow, intuitive on screen instruction.

The added introduction of an energy saving Economy Mode launches bakery technology into the next generation.'

## **Control**

Doughmaster touchscreen controller - PC graphics



# Save energy

intelligent economy mode and steam calculators reduce wasted energy



# Simple

easy to programme minimal training required







### Features / Benefits

- A flexible modular bakery range including retarders, provers and retarder/provers
- Touchscreen bakery controller easy to use with on screen instructions and PC quality graphics
- Easy to clean stainless steel interior and exterior. One piece stainless steel base available on various models
- Accommodates 18" x 30" trays on bakery trolleys - from single rack up to eight racks or more
- 15mm insulated floor with ramp no excavation required
- Precision injected, high density 90mm polyurethane insulation. Provides excellent thermal efficiency with low GWP and zero ODP
- Heavy duty self closing doors complete with door snubbers

- Protective internal bumper bars
- Pass-through 'L', 'S' and 'U' shape configurations
- Larger capacity models available -

- tailored to your bakery

### Refrigeration

- Available in a choice of temperature ranges to suit specific requirements. -5°/+3C: retarder
- +38°/+40°C: prover -5°/+5C & +25°/+40°C: retarder prover
- Designed and engineered to operate efficiently in a 43°C ambient, Climate Class 5 operation
- NEW Economy mode to save wasted energy when system on stand-by

- Automatic defrost off cycle 0°C and above, electric below 0°C
- Anti-condensation heaters on models operating below 0°C
- High performance helium leak testing is carried out on the entire system to guarantee system efficiency
- Standard retarder: +3°C for overnight storage and -5°C retard for up to 72hrs
- Automatic control of retarding temperature ensure products remain in prime condition
- Intelligent steam calculation and generation - measures exact amount required and distributed both precisely and evenly to reduce wasted energy, save you money, improve your product and help your carbon footprint

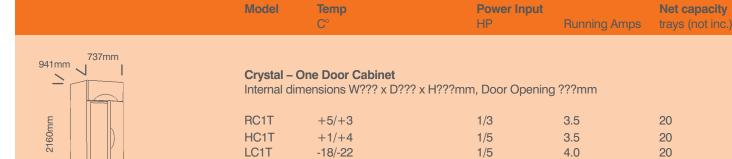
### **Controls**

- Touchscreen, menu driven control
- User friendly step-by-step instruction
- Adjustable humidity control
- Adjustable Prove temperature
- Adjustable Retard temperature
- Automatic defrost
- · Single recovery cycle at the touch of a button

### **Modular Options**

- Pass through entry 'L', 'S' and 'U' configurations
- · Glazed viewing panel available on any additional doors
- Interior light
- Exterior bumper bars

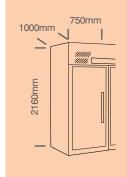




-22/-25

LLC1T

RPC1T



**Net capacity** 

20

20

20

20

10

10

10

10 10

34

17.0

### Modular Crystal - One Door

Temp

Model

Internal dimensions W??? x D???x H???mm, Door Opening ???mm

HMC1T	+1/+4	1/2	7.0	20
RMC1T	-5/+3	1/2	7.0	20
LMC1T	-18/-22	3/4	7.0	20
PMC1T	-38/+40		2 x 4.0	20
RPMC1T	-5/+3 (Ret) +38/+40 (Prov)	1/2	20.0	20

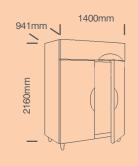
**Power Input** 

HP

**Net capacity** 

Running Amps trays (not inc.)

### crystal range



### **Crystal - Two Door Cabinet**

Internal dimensions W??? x D???x H???mm, Door Opening ???mm

-5/+3 (Ret) +38/+40 (Prov) 1/2

RC2T	+5/+3	1/2	4.5	40
HC2T	+1/+4	1/2	4.5	40
LC2T	-18/-22	3/4	4.0	40
LLC2T	-22/-25	2 x 1/5	2 x 4.0	40
RPC2T	-5/+3 (Ret) +38/+40 (Prov)	1/2	21.0	34

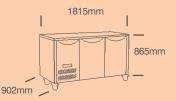


### **Modular Crystal – Two Door**

Internal dimensions W??? x D???x H???mm, Door Opening ???mm

HMC2T	+1/+4	1/2	4.5	40
RMC2T	-5/+3	3/4	4.5	40
LMC2T	-18/-22	1 1/2	5.0	40
PMC2T	-38/-40		2 x 4.0	40
RPMC2T	-5/+3 (Ret) +38/+40 (Prov)	3/4	21.0	40

Model	Temp	Power Input		Net capacity
	C°	HP	Running Amps	trays (not inc.)



### Crystal – Two Door Counter - 400U

Crysta I- Two Door Counter - 18U

HCC2-18U +1/+4

RCC2-18U -5/+3

LCC2-18U -18/-22

Internal dimer	nsions W???	(section) x D???? x H????mm, Door	Opening ???mm
HCC2-400U	+1/+4	1/4	3
RCC2-400U	-2/+2	1/4	3

Internal dimensions W??? (section) x D??? x H???mm, Door Opening ???mm

1/4

RPCC2018U -5/+	3 (Ret)	+38/+40	(Prov)	1/2	21.0
----------------	---------	---------	--------	-----	------



### **Crystal – Mobile Prover**

Internal dimensions W??? x D???x H???mm, Door Opening ???mm

C1MP20	+38/+40	2 x 400W	9.5	20
--------	---------	----------	-----	----

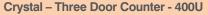


782mm

### **Crystal – Three Door Counter - 18U**

Internal dimensions W??? (section) x D???x H???mm, Door Opening ???mm

HCC3-18U	+1/+4	1/2	4.5	15
RCC3-18U	-5/+3	1/2	4.5	15



Internal dimensions W??? (section) x D??? x H???mm, Door Opening ???mm

HCC3-400U	+1/+4	1/3	3.5	15
RCC3-400U	-5/+3	1/3	3.5	15



# **Flexible**

16" x 30" trays also accommodated models available for 600mm x 800mm